

Course Planner Reference Guide

Naviance Student

Updated: July 17, 2023

Document Owner: Documentation Services

This edition applies to Naviance software and to all subsequent releases and modifications until otherwise indicated in new editions or updates.

The data and names used to illustrate the reports and screen images may include names of individuals, companies, brands, and products. All of the data and names are fictitious; any similarities to actual names are entirely coincidental.

PowerSchool is a trademark, in the U.S. and/or other countries, of PowerSchool Group LLC or its affiliate(s).

Copyright © 2005-2023 PowerSchool Group LLC and/or its affiliate(s). All rights reserved.

All trademarks are either owned or licensed by PowerSchool Group LLC and/or its affiliates.

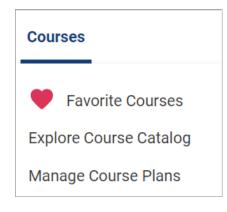
Contents

Overview	4
Explore the Course Catalog	5
Favorite Courses	6
Manage Course Plans	7
Build a Course Plan	7
Edit a Course Plan	11
Delete a Course Plan	11

Overview

Use Course Planner features to take ownership of your middle school or high school course planning and be wellpositioned for future career success.

- Search for and favorite courses you want to take.
- Build and manage course plans to ensure you meet graduation requirements.
- Plan to take courses that align with your career interests.



Explore the Course Catalog

Review your school's course catalog to learn more about courses offered such as course corequisites and prerequisites.

- 1. Select Courses and choose Explore Course Catalog.
- 2. Optionally, lookup courses by:
 - School Course Catalog
 - Course Name or Keyword
 - Subject Area
 - Grade Level
- 3. Select the course name or View to display course details.
- 4. Select **Favorite** to add a course to your list of Favorite Courses.

Find Courses		Q . Type a course name or keyword
Lookup by School Course Catalog		
Texas Data Combined School 🗸	,	
Lookup by Course Name or Keyword		
Q Start typing		
Lookup by Subject Area	Lookup by Grade Level	
All subject areas		1 🗆 12
Course search results	Searched for Texas Da	ta Combined School, All subject areas, All Grades
Anatomy and Physiology	Art 1 VSP	Calculus
Texas Data Combined School	Texas Data Combined School	Texas Data Combined School
♡ Favorite	⊖ Favorite	🗢 Favorite
Discrete Mathematics	Earth Science	English 1
Texas Data Combined School	Texas Data Combined School	Texas Data Combined School
♡ Favorite	♡ Favorite	♡ Favorite

Favorite Courses

- 1. Select **Courses** and choose **Favorite Courses** to display your list of interesting courses.
- 2. Optionally, click **Favorite** to remove a course from your list.

Interesting Courses		Q Type a course name or keyword
Government/ Economics Texas Data Combined School	History 487 Texas Data Combined School	Forensic Science Texas Data Combined School
Favorite	• Favorite	Favorite

Manage Course Plans

Use course plans to keep track of meeting graduation requirements and taking courses that align with your career interest.

Build a Course Plan

- 1. Select **Courses** and choose **Manage Course Plans**.
- 2. Click the **add** icon.
- 3. Choose an option from the **Select Your School** list if available.
- 4. Choose **Select This Plan** for a plan of study.

× Cancel		с	reate New Course Plan		
STEP 1	STEP 2	STEP 3	STEP 4		
Select th	ie graduati	on plan you	u would like to l	ouild.	Additional Resources
available at t	hat school. You	will then be able	ct one of the graduatio to select courses and e	xplore and	Postsecondary Plan
			ou can also create mor ailable at different sch		2yr degree
Select You	r School				Your Assessments
Naviance S	ucceed High Sch	ool	~		Career Cluster Finder
					You have not completed thi assessment.
Navianc	e Succeed Hi	gh School Gi	aduation Plans		Take the Cluster Finder Assessment
Graduati	on Plan				● Favorite Career Clusters
					You don't have any favorite career clusters or pathways

5. Select **Create a New Plan** and then click **Continue**. Alternatively, select **Copy from an Existing Plan** to copy your course selections from an existing plan of study to a new plan of study.

< Back	Create New Cours	e Plan
Choose Plan Create New	Add Pathway Add Courses	
You selected:	ci	Additional Resources
Graduation Plan	unange	Postsecondary Plan
	create this course plan?	2yr degree
 Create a New Plan Copy Courses from Ex 	isting Plan	Your Assessments
		Career Cluster Finder
	_	You have not completed this assessment. Take the Cluster Finder Assessment
		• Favorite Career Clusters
		You don't have any favorite career clusters or pathways. Explore Careers and Clusters

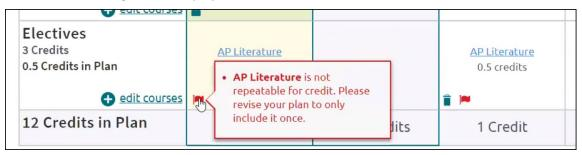
6. Optionally, select a **Cluster** from the list, choose a related **Pathway**, and then click **Add Selection and Continue to Your Plan**. Alternatively, click **Skip this Step** if you do not want to select a cluster or pathway.

< Back	Create New Course Plan	
Choose Plan Create New	STEP 3 STEP 4 Add Pathway Add Courses	
Add Cluster to You	r Plan Skip this step	Additional Resources
plan. Not all Pathway course	the courses that are available to include in your course as may be offered at the school you have selected and ceptance. See course details for more info.	Postsecondary Plan
	ceptance, see course details for more into.	2yr degree
Cluster		Your Assessments
World Languages	~	Career Cluster Finder
CLUSTER World Languages		You have not completed this assessment. Take the Cluster Finder Assessment
Select an option below to a when you continue.	dd to your plan. You will be able to select specific courses	• Favorite Career
 Add without designati Foreign Languages 	ing a Pathway. You can do that later.	Clusters You don't have any favorite career clusters or pathways. Explore Careers and Cluster

- 7. From the course selection grid:
 - a. Review the Credits Required, In Plan, Still Needed, or Requirement alerts.

FHSP + Endorse	ements + DLA 0	•		Status: IN PROGRESS
Credits Required	In Your Plan	<u> </u>	Plan Still Needs	^{Completed}

- b. Review the credit summary for the selected requirement.
- c. Select **edit courses** for a **Requirement** and then add courses to your plan until you have satisfied all required credits. Courses may display these notifications:
 - In Plan For an in-progress or completed course
 - Credits earned For a completed course
 - Recommendation Required For a course requiring a teacher or counselor recommendation
 - Recommended by For a course a teacher or counselor has recommended that you take
 - Prerequisite Required For a course where enrollment is dependent upon completion of another course
 - Corequisite Required For a course whose enrollment is dependent upon enrollment in another course
 - Recover Credits For a completed course with zero credits earned
- d. Optionally:
 - Review selected courses and their credit value or status.
 - Click the **trashcan** icon to delete a selected course.
 - Click the **flag** icon to display course alerts.

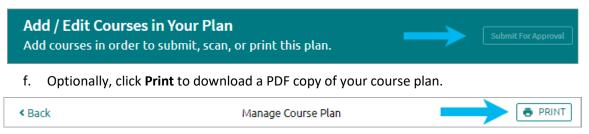


• Select edit courses, and then select Recovery Credits if a course displays zero credits complete.

• Click Check for Alerts to display information about course corequisites and prerequisites.

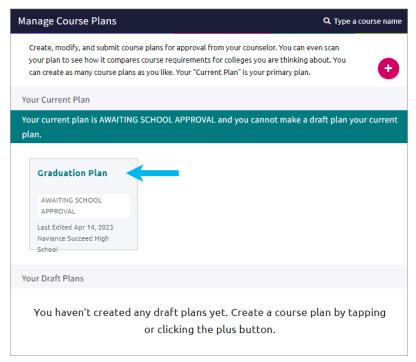
areer Cluster		Pathy	way	
Science, Technology, Engi Mathematics	neering & 🗸	STE	M-CTE	~
lan: Foundation; Career Cluster:	Science, Technology, Engi	neering & Mathematics; Pa	thway: STEM-CTE	
Career Cluster: Science, T STEM-CTE	Fechnology, Engineering	g & Mathematics /	4/4 credits	Edit Courses
Requirement aler	ts! Your plan has requi	rement alerts. Please re	eview your alerts.	~
 You need 2 credits 	to meet the requiren	nent for World Langu	ages and Culture	
 You need 2 credits f You need 1 credits f 6 credits are the mi 7 credits are the mage 	to meet the requiren nimum required in 1	nent for Physical Edu .0th Grade		
 You need 1 credits 6 credits are the mi 	to meet the requiren nimum required in 1	nent for Physical Edu .0th Grade		12th Grade
You need 1 credits t 6 credits are the mi 7 credits are the ma	to meet the requiren inimum required in 1 iximum allowed in 99 7 credits are the maximum allowed for	nent for Physical Edu .0th Grade th Grade 6 credits are the minimum required for	cation 11th	
You need 1 credits t 6 credits are the mi 7 credits are the ma REQUIREMENTS Hide Alerts	to meet the requiren inimum required in 1 iximum allowed in 99 7 credits are the maximum allowed for this grade	nent for Physical Edu .0th Grade th Grade 6 credits are the minimum required for this grade	11th Grade	Grade

- Select a **Cluster** and a **Pathway** from the lists. You can select up to five pathways.
 - i. Click Add Courses to choose courses that fulfill the selected Cluster.
 - ii. Select Add to choose courses that fulfill the selected Cluster.
- Review Additional Resources.
- e. If available, select **Submit For Approval** after all course plan requirements. You can no longer edit a submitted course plan.



Edit a Course Plan

- 1. Select **Courses**, and then select **Manage Course Plans**.
- 2. Choose the course plan to edit. Approved course plans may be locked for editing.



- 3. Select edit courses for a Requirement or a course name to update your course selection.
- 4. Optionally:
 - Review selected courses and their credit value or status.
 - Click the trashcan icon to delete a selected course.
 - Click the flag icon to display course alerts.
 - Select edit courses, and then select Recovery Credits if a course displays 0 credits complete.
 - Click Check for Alerts to display information about course corequisites and prerequisites.
 - Select a Cluster and a Pathway from the lists. You can select up to five pathways.
 - Click Add Courses to choose courses that fulfill the selected Cluster.
 - Select Add to choose courses that fulfill the selected Cluster.
 - Review Additional Resources.

Delete a Course Plan

- 1. Select Courses, and then select Manage Course Plans.
- 2. Click Remove for the selected course plan.
- 3. Click **Delete**.